Smart **Delivery**™

Working with Licensed Assistants





Working with Licensed Assistants

If you are an advisor who has designated life insurance licensed assistants, you can give these individuals access to a SmartDelivery package so that they can help with the eDelivery process.

Licensed Assistants, when assigned to a policy, can:

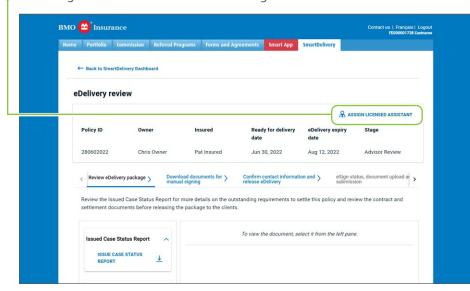
- view the policy on their SmartDelivery dashboard
- view the policy details and perform all aspects of the eDelivery process, except for eSigning the eDelivery documents.

Assigning a Licensed Assistant to eDeliver a Policy

A licensed assistant can be designated to help perform eDelivery using the 'ASSIGN LICENSED ASSISTANT' function on the eDelivery Review screen.

Select the assistant from the list of associated Licensed Assistants and click 'CONFIRM'.

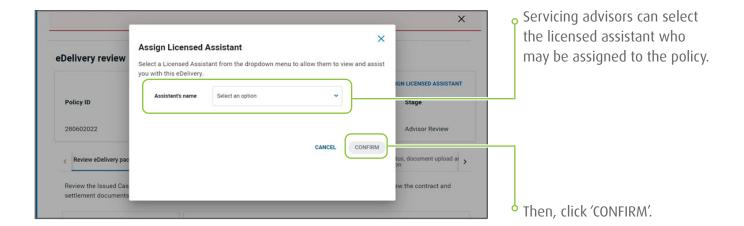
Servicing advisors can click here to assign a licensed assistant.



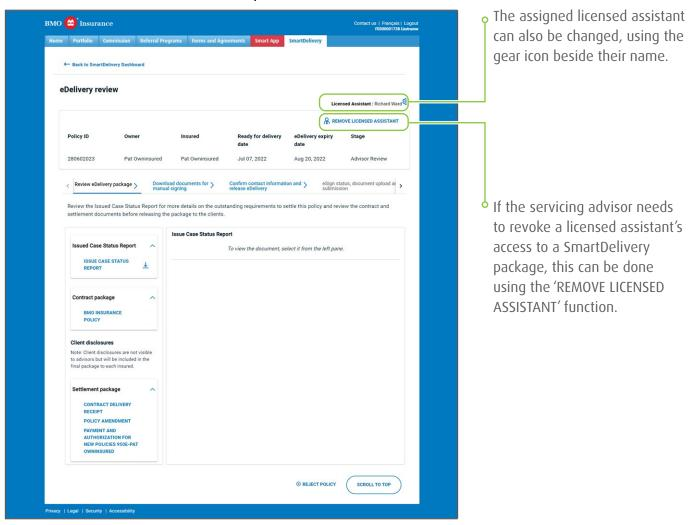
When a licensed assistant is assigned, the servicing advisor is still the individual who is ultimately responsible for the delivery and is thus required to eSign the delivery documents.

Licensed assistants will also be copied on all notifications that the advisor receives once they have been assigned to the policy.

For added flexibility, if a particular licensed assistant was assigned to assist with the completion of an application in SmartApp, the servicing advisor can assign that individual or another of their licensed assistants to eDeliver the policy. In other words, licensed assistants are NOT automatically assigned.



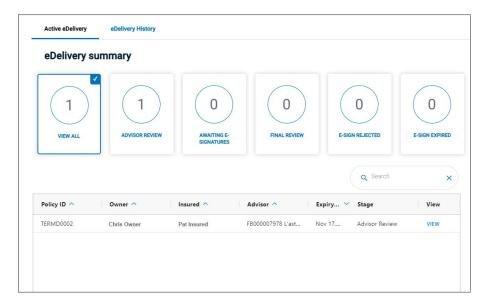
Once a licensed assistant is assigned, their name will be visible to the advisor on the eDelivery Review screen.



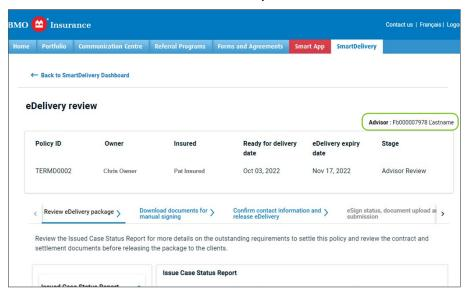
Working with SmartDelivery as a Licensed Assistant

As described above, once a licensed assistant has been assigned to a SmartDelivery policy by the servicing advisor, the assistant can perform all the eDelivery functions described in this Guide, with the exception of eSigning the documents. The servicing advisor will still receive the eSign invitation and be prompted to sign once all other parties have completed their review and signatures.

The SmartDelivery dashboard of a licensed assistant will display all the policies that they have been assigned to work on.



When a licensed assistant views a policy, the name of the servicing advisor will be visible on the eDelivery Review screen.





? Need help?

If you require assistance with the SmartDelivery process, please contact our Digital Support Team (DST) at Insurance.DST@bmo.com or 1-855-208-3675 from Monday to Friday, 9:00AM - 6:00PM ET.

If you have questions about the specific delivery requirements or contract for a specific policy, please contact your MGA/National Account New Business team.

SmartDelivery Need help?

5

Let's connect

To find out more about BMO Insurance products, please call your MGA, contact the BMO Insurance regional sales office in your area or call **1-877-742-5244**.

 \bigcirc

BMO Life Assurance Company, 60 Yonge Street, Toronto, ON M5E 1H5



Ontario Region 1-800-608-7303 Quebec – Atlantic Region 1-866-217-0514 Western Region 1-877-877-1272



bmoinsurance.com/advisor



For Advisor Use Only.

The information in this publication is intended as a summary of our products and/or services and may include projected values based on a set of assumptions. Actual results may not be guaranteed and may vary. Please consult the appropriate policy contract for details on the terms, conditions, benefits, guarantees, exclusions and limitations. The actual policy issued governs. Each policyholder's financial circumstances are unique, and they must obtain and rely upon independent tax, accounting, legal and other advice concerning the structure of their insurance, as they deem appropriate for their circumstances. BMO Life Assurance Company does not provide any such advice to the policyholder or to the insurance advisor.

Insurer: BMO Life Assurance Company. 976E (2023/08/01